Necessity for an Intelligent Bandwidth Estimation Technique over Wireless Networks

Zhenhui Yuan, Hrishikesh Venkataraman and Gabriel-Miro Muntean School of Electronic Engineering, Dublin City University, Dublin, Ireland E-mail {yuanzh, hrishikesh, munteang}@eeng.dcu.ie

Abstract

With the development of broadband systems, multimedia communication in wireless networks has become very common. However, supporting multimedia applications over multiple users either require high bandwidth or a dynamic bandwidth utilization mechanism. This in turn calls for an efficient technique, that can estimate the available bandwidth in the network accurately over real-time. In this paper, the different estimation algorithms are analyzed and the performance of state-of-the-art estimation algorithm, 'Spruce', is evaluated by comparing with the actual measured bandwidth. The key characteristic found was that the bandwidth estimation technique always produces some error which results in inaccurate estimation. This brings about the necessity for an intelligent estimation technique that would not only offset the inaccuracy resulting from the self-use of the bandwidth, but also minimize the bandwidth used by the estimation algorithm.

I. Introduction

In the recent years, there has been rapid growth of Internet-based services over the wireless network. With this, more and more demands are being placed on the performance of the network. The end-users demand that consistent monitoring of the performance is carried out, in order to both detect faults quickly and also predict and make provision for the growth of the network.

Measuring the performance of the Internet over wireless network is extremely difficult. Even with the complete support of the different Internet service providers (ISP), the complexity of the network means that normally multiple providers are involved in the end-to-end connection between hosts. This situation makes the monitoring of end-to-end performance by any one ISP nearly impossible. In addition, the wireless networks, especially the cellular networks providing both voice and video require accurate bandwidth estimation to optimize the network performance [1]. This puts a great demand for new tools that would enable the end-users and the service providers to assess the performance of the wireless network, especially the network bandwidth, without any external assistance. There are significant constraints in the development of such tools. Importantly, these tools need to rapidly and easily measure the end-to-end performance of the network, while not placing any additional load on the network than is absolutely necessary. It should be noted that any extra load would restrict the times that the measurement could be made, and depending on the topology of the wireless network, it could create large extra traffic charges.

A large amount of time and energy is currently being spent for researching on high speed, next generation networks [2]. These networks are being constructed inorder to support the large growth in the Internet, as well as enabling high bandwidth services to run over the network to more people. There is an increasing demand in the industry to find out whether the performance obtained from these networks is what is expected from them. With this regard, there has been much work on developing techniques for estimating the capacity and available bandwidth of network paths based on endpoint measurements. Bandwidth is a key factor in several network technologies. Several applications can benefit from knowing bandwidth characteristics of their network paths. The motivation behind bandwidth estimation has been the potential for applications and end-host-based protocols to take advantage of bandwidth information in making intelligent choices on server selection, TCP ramp-up, streaming media adaptation, etc [3].

In this paper, the different bandwidth estimation techniques that have been proposed and used for wireless networks have been analyzed. Especially, the performance of the state-of-the-art technique, "Spruce" is analyzed in detail, and its advantages and shortcomings are discussed. In addition, a novel intelligent estimation technique is introduced, especially the characteristics required to make it an efficient method.

The paper is organized as follows. Section II describes the related work, whereas Section III describes the performance of the state-of-the-art bandwidth estimation method, and its characteristics. Section IV describes the experimental set-up that has been built, while Section V describes the simulation results. Section VI introduces a novel intelligent bandwidth estimation technique. Finally, Section VII provides the conclusions and the future work in this direction.

II. Related Work

Recently, bandwidth estimation techniques have drawn widespread interests in network management arena. A couple of bandwidth estimation techniques have been based on the packet-pair principle [4, 5]. However, the initial versions of such techniques did not consider the problem of cross-traffic interference. In order to alleviate this problem, various refinements have been proposed, that includes - sending trains of packets of various sizes (e.g., bprobe [6]) and better filtering techniques to discard incorrect samples: for example, nettimer [7]. However, the filtering technique is made complex by the multi-modality of the distribution of packet-pair spacing [8] and with the observation that the dominant mode might not correspond to the actual network bandwidth [9]. There are several other bandwidth estimation techniques, that were proposed in the early years of research in wireless networks - such as cprobe [6], symptotic dispersion rate [9] etc. Many of the recently proposed techniques fall into two categories: packet rate method (PRM) and packet gap method (PGM). PRM-based tools, such as pathload [10], PTR [11], pathchirp [12], and TOPP [13], are based on the observation that a train of probe packets sent at a rate lower than the available bandwidth

The current research on bandwidth estimation algorithms could be classified into three categories [14], [15]: packet dispersion measurement (PDM), probe gap model (PGM) and probe rate model (PRM). The PDM techniques, such as the packet pair or packet train, estimates network capacity by recording the packet inter-arrival time. However, the main disadvantage of PDM-based technique is that they have very low accuracy when applied to the wireless networks. The basic principle of PGM is that the server sends a probe packet pair with time dispersion, T_{in} , and after successful transmission, the receiver records a changed dispersion time, T_{out} . The value, $T_{out} - T_{in}$ is then the time

for transmitting crossing traffics under the condition that a single bottleneck link is assumed. The crossing traffic rate, BW_c , could be written as $BW_c = (T_{out} - T_{in}) \ge C/T_{in}$, where *C* is the capacity of the network. Hence, the estimated available bandwidth would be $C - BW_c$. However, the main disadvantage of PGM is that it assumes that the network capacity is known, and that this would supply fast as well as a certain accuracy of estimation. In reality, however, the network capacity is not always known beforehand. The PRM techniques estimate bandwidth using three kinds of traffic rates: sender-side probing rate (C_s), receiver-side probing rate (C_T) and available bandwidth (*BW*).

III. State-of-the-art Bandwidth Estimation

In terms of measuring the kind of bandwidth in the network, most of the proposed techniques concentrate on measuring one of two values - either the individual link bandwidths of a path, or the capacity of a path. In general, these techniques can be classified into two groups: *Single packet and packet pair techniques*. The names refer to the number of packets that are used in a single probe. A measurement of a link or path will consist of multiple probes, in the case of some implementations [16], this can be in the order of 10MB of data (14400 individual probes) to measure a 10 hop path. The following sections will detail the theory of these techniques, improvements suggested and example implementations.

- a. **Single packet techniques:** This method concentrates on estimating the individual link bandwidths as opposed to end-to-end properties. These techniques are based on the observation that slower links will take longer to transmit a packet than faster links. If it is known how long a packet takes to cross each link, the bandwidth of that link can be calculated.
- b. Packet pair technique: This method attempt to estimate the path capacity not the link capacity discovered by single packet techniques. These techniques have been in use since at least 1993, when Bolot [17] used them to estimate the path capacity between France and the USA. He was able to quite accurately measure the transatlantic capacity, which at that time was 128kbps. Packet pair techniques are often referred to as packet dispersion techniques. This name is perhaps more descriptive. A packet experiences a serialization delay across each link due to the bandwidth of the link. Packet pair techniques send two identically sized packets back-to-back, and measure the difference in the time between the packets when they arrive at the destination.

Spruce: Spruce has been one of the most successful bandwidth estimation techniques under the packet pair technique. Spruce has been found to be significantly superior to other methods like Pathload and IGI [18]. The technique of Spruce is explained, in detail, followed by the experimental results in the next section.

Spruce (Spread Pair Unused Capacity Estimate) is a tool for end hosts to measure available bandwidth. It samples the arrival rate at the bottleneck by sending pairs of packets spaced so that the second probe packet arrives at a bottle-neck queue before the first packet departs the queue. Spruce then calculates the number of bytes that arrived at the queue between the two probes from the inter-probe spacing at the receiver. Spruce computes the available bandwidth as the distance between the path capacity and the arrival rate at the bottleneck. Spruce is based on PGM. Like other PGM tools, Spruce assumes a single bottleneck that is both the narrow and tight link along the path.

Some of the characteristics of Spruce that distinguishes it from other bandwidth estimation tools are explained below.

1. Spruce uses a Poisson process of packet pairs instead of packet trains (or chirps). This form of sampling done by Spruce makes it both non-intrusive and robust.

2. With the help of a careful parameter selection, Spruce ensures that the bottleneck queue is not empties between the two probes in a pair, which is a prerequisite for having the correctness of gap model.

3. Spruce distinguishes capacity measurement clearly from available bandwidth measurement. Spruce considers that the capacity can be measured without any difficulty with one of the capacity measurement tools. In addition, it assumes that the capacity remains stable when measuring the available bandwidth. This assumption holds for all scenarios for which Spruce has been designed for estimating the bandwidth of the paths in overlay networks.

In the next section, the performance of Spruce is analyzed for computing the available bandwidth in real network settings.

IV. Experimental Setup

Fig. 1 shows the simulation topology where multimedia applications send multimedia and crossing traffics to clients via a wired network as well as a last hop WLAN. Traffic servers send crossing traffics to share the bottleneck from AP to clients.

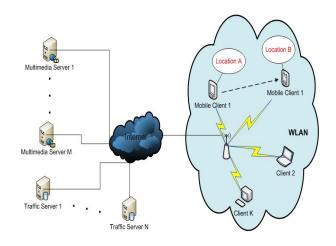


Fig. I Simulation Topology

In the experiment, it is assumed that IEEE 802.11b WLAN is the bottleneck link on the end-to-end path. The WLAN has the smallest available bandwidth which is also the end-to-end available bandwidth.

Table I summarizes the configuration setup in NS. Two additional wireless update package are introduced, NOAH¹ and Marco Fiero Package². NOAH package (No Ad-Hoc) is used for simulating infrastructure WLAN and Marco Fiero Package provides a more realistic wireless network environment. As a result, in our experiment, there are four degrees of bandwidth - 1, 2, 5.5 and 11Mbps, depending on the distance from AP. Fig. 2 shows the characteristic of the real IEEE 802.11b network.




Fig. 2 Signal Strength Around Access Point

 W_{min} and W_{max} are the minimum and maximum values of contention window. Basic rate, sending rate of control packets (*ACK*, *RTS*, *CTS*), is set as 1Mbps.

In our experiment, six separate tests were conducted. Each test consists of one to three unicast video traffics and one client starts moving from 5s at the speed of

¹http://icapeople.epfl.ch/widmer/uwb/ns-2/noah/

²http://www.telematica.polito.it/fiore/ns2_wireless_update_pa tch.tgz

Transport Protocol	UDP
Wireless protocol	802.11b
Routing protocol	NOAH

Error Model	Marco Fiero package		
Wired Bandwidth	100Mbps LAN		
MAC header	52 bytes		
Wmin	31		
Wmax	1023		
ACK	38 bytes		
CTS	38 bytes		
RTS	44 bytes		
SIFS	10µsec		
DIFS	50µsec		
Basic rate	1Mbps		

 Table 1. Simulation Setup in NS-2.29

1m/s. Variable network conditions were also introduced and realized by varying current traffic loads. This is done by generating CBR/UDP crossing traffics using 1500 bytes packet. Additionally, the number of video traffics increases in each separate test. Along with the increasing loads of traffics, the network becomes congested. This set is to verify how the performance of Spruce works under heavy network condition.

V. Experimental Results

This section studies the performance of Spruce by comparing it with *Measured Bandwidth*. *Measured Bandwidth* is based on the concept of maximum throughput that an application can obtain. It depends on the transmission mechanism like TCP, UDP.

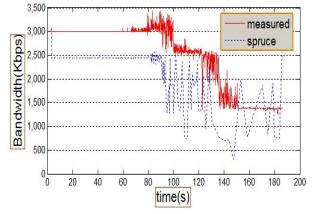


Fig. 3 Comparison of bandwidth calculated from measured and spruce with no crossing traffic. (One server and one client)

Fig. 3 and Fig. 4 show the comparison results of *Measured Bandwidth* (calculated from trace result of NS-2) and *Estimated Bandwidth* (Spruce) for periods of 0 and 200 seconds without cross traffics. The Spruce traffic was started from 3s. Spruce probing traffic used CBR/UDP flow to send packets of 1500 bytes with the rate of 0.15Mbps.

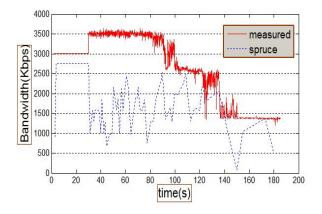


Fig. 4 comparison of bandwidth calculated from measured and spruce without crossing traffic. (One server and two clients)

The first test consisted of one server and one client as provided in Fig. 3. A video clip of two hundred seconds was transmitted to client via high speed (100Mbps) wired network and IEEE 802.11b WLAN. The client started moving away from AP from 2s at the speed of 1m/s. Since Marco Fiero package was implemented, bandwidth dropped when the distance between mobile client and AP increased. As seen in both Fig. 3 and Fig. 4, both the measured and estimated bandwidth fluctuated considerably at around 80s and 130s due to interference of incoming cross traffics. In order to discover the performance of bandwidth estimation, average bandwidth is introduced. In Fig. 3, the average bandwidth estimated by Spruce was 1.51Mbps, notably different from the measured bandwidth of 2.96Mbps. Thus, an error of 1.45 (47%) was observed with Spruce. However, it was observed that Spruce better during the initial time duration (the first 80 seconds). For the same configuration as for Test 1, another multimedia server and client pair were added in Test 2, and the results could be seen in Fig. 4. Two video clips with the same size were transmitted to clients in terms of unicast traffic streams. The error in case of Spruce was 1.63 (25%). Hence, Spruce performed considerably in case of heavy traffic condition (two clients).

Fig. 5, 6, 7, 8 provide the simulation results with the participation of crossing traffics. In order to have fair comparison, the Spruce probing traffic was added as in Test 1 and 2. The results in Fig. 5 were obtained with two video traffics and one crossing traffic. The video traffics were scheduled to start transmission at 2s and 30s, and the crossing traffic began at 50s. The incoming of traffics resulted in changes of estimated bandwidth as shown in the figure. Fig. 6, 7 and 8 show the results when the number of crossing traffic and video traffic increased.

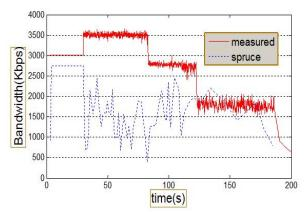


Fig. 5 Comparison of bandwidth calculated from measured and spruce without crossing traffic. (Two clients and one cross traffic)

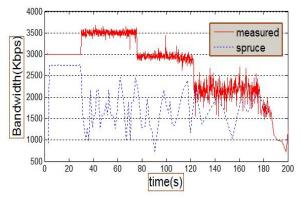


Fig. 6 Comparison of bandwidth calculated from measured and spruce without crossing traffic. (Two clients and three cross traffics)

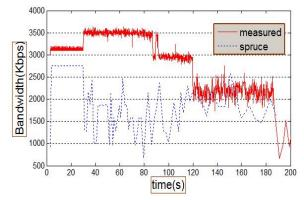


Fig. 7 Comparison of bandwidth calculated from measured and spruce without crossing traffic. (Two clients and two cross traffics)

VI. Necessity for Intelligent Estimation Method

It can be observed from the experimental results in Section V that the performance of Spruce can be offset by up to 50% as compared to the actual measured bandwidth. In practice, on an average, the performance of Spruce is offset by 30%.

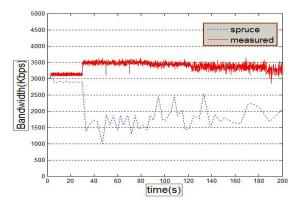


Fig. 8 Comparison of bandwidth calculated from measured and spruce without crossing traffic. (Three clients and three cross traffic)

As the demand for performance on the Internet grows, so does the requirement for tools to accurately measure performance. This growing demand also means that solutions that place a large load on the network would not be able to scale. This in fact creates an urgent need for having tools that can accurately estimate various types of bandwidths. Also, such techniques need to estimate the bandwidth accurately without creating large volumes of traffic.

An intelligent bandwidth estimation (iBE) technique is being researched by our team that would reduce the error between the measured and the estimated bandwidth. The basic idea of iBE is to use the difference between the packet's transmission time and reception time at MAC layer. The actual algorithm and the mechanism of iBE are not explained here completely; as it is still under research. The initial results are shown in Table II. It can be observed from Table II that for CBR/UDP traffic of 0.5 and 1.0 Mbps data rate for different video clients, the iBE shows significantly less error with respect to the actual measured bandwidth, as compared to Spruce.

VII. Conclusion and Future Work

This paper reviews the different categories of bandwidth estimation techniques for wireless networks. Single pair and packet pair were the two prominent kinds of estimating bandwidth for such networks. A state-of-the-art packet-pair estimation technique, "Spruce" was described and analyzed for different kinds of Internet-based multimedia traffics. It was found over different conditions that "Spruce" though satisfactory most of the times, was found to give errors, as much as up to 50%.

A new intelligent bandwidth estimation algorithm for multimedia delivery over wireless networks has been researched in the recent years. The initial results have shown 'intelligent technique' to give results much

	Video Cross clients Traffic	Bandwidth (median, Mbps)					
#			measured	iBE	Spruce	error	
		ITaine				iBE	Spruce
1	1	None	2.96	3.52	1.51	0.56	1.45
2	2	None	3.12	3.41	1.49	0.29	1.63
3	2	CBR/UDP 0.5Mb/s	2.72	2.67	1.62	0.05	1.1
4	2	CBR/UDP 0.5Mb/s	2.63	2.25	1.58	0.38	1.05
		CBR/UDP 1.0Mb/s					
	2	CBR/UDP 0.5Mb/s					
5		CBR/UDP 1.0Mb/s	2.48	2.23	1.51	0.25	0.97
		CBR/UDP 1.0Mb/s					
6		CBR/UDP 1.0Mb/s					
	3	CBR/UDP 1.0Mb/s	2.45	2.31	1.26	0.14	1.19
		CBR/UDP 1.0Mb/s					

Table II. Bandwidth Estimation Performance of iBE, Spruce and comparison with actual Measurement

closer to the actual measured bandwidth. Further work in this direction is to fully develop the intelligent bandwidth estimation method, and to test its performance against different multimedia based applications.

Acknowledgments

The authors would like to acknowledge the support of China Scholarship Council.

References

 H. Venkataraman, S. Sinanovic and H. Haas, "Performance Analysis of Hybrid Cellular Networks", In Proc. of IEEE PIMRC, Berlin, Germany, September, 2005.
 J.Curtis, T.McGregor, "Review of Bandwidth Estimation

Techniques", Department of Computer Science, University of Waikato, Hamilton, New Zealand, 2001.

[3] M. Jain and C. Dovrolis, "End-to-End Available Bandwidth: Measurement Methodology, Dynamics, and Relation with TCP Throughput", In Proc. of ACM SIGCOMM, Pittsburgh, PA, USA, August 2002.

[4] V. Jacobson and M. J. Karels. "Congestion Avoidance and Control", In Proc. of ACM SIGCOMM, Stanford, CA, USA, August 1988.

[5] S. Keshav, "A Control-Theoretic Approach to Flow Control", In Proc. of ACM SIGCOMM, Zurich, Switzerland, September 1991.

[6] R. L. Carter and M. E. Crovella, "*Measuring Bottleneck Link Speed in Packet Switched Networks*", Performance Evaluation, Elsevier, Vol. 27-28, pp. 297-318, October, 1996.

[7] K. Lai and M. Baker, "*Measuring Link Bandwidths Using a Deterministic Model of Packet Delay*", In Proc. of ACM SIGCOMM, Stockholm, Sweden, August 2000.

[8] V. Paxson, "*Measurement and Analysis of End-to-End Internet Dynamics*", PhD Thesis, University of California at Berkeley, 1997.

[9] C. Dovrolis, D.Moore, and P. Ramanathan, "*What Do Packet Dispersion Techniques Measure?*" In Proc. of IEEE INFOCOM, Anchorage, Alaska, USA, April, 2001.

[10] G. U. Keller, T.E. Najjary and A. Sorniotti, "Operational Comparison of Available Bandwidth Estimation Tool", ACM SIGCOMM Computer Communications, Vol. 38, No. 1, January 2008.

[11] N. Hu and P. Steenkiste, "*Evaluation and Characterization of Available Bandwidth Techniques*", IEEE Journal of Selected Areas in Communications (JSAC), Special Issue in Internet and WWW Measurement, Mapping and Modeling, Vol. 21, No. 6, pp. 879-894, August 2003. [12] V. J. Ribeiro, R. H. Riedi, R. G. Baraniuk, J. Navratil,

and L. Cottrell, "*PathChirp: Efficient Available Bandwidth Estimation for Network Paths*", In Proc. of (Passive and Active Measurements Workshop, Ohio, USA, April 2003.

[13] B. Melander, M. Bjorkman, and P. Gunningberg, "A New End-to-End Probing and Analysis Method for Estimating Bandwidth Bottlenecks", In Proc. of IEEE Global Internet Symposium, SanFrancisco, USA, November, 2000.

[14] T. Sun, G. Yang, L. J. Chen, M.Y. Sanadidi, and M. Gerla, "A Measurement Study of Path Capacity in 802.11b based wireless network," in Wireless Traffic Measurement and Modeling (WiTMeMo), Seattle, USA, June 2005.

[15] L. Angrisani, A. Botta, A. Pescape, and M. Vadursi, *"Measuring Wireless Links Capacity,"* 1st International Symposium on Wireless Pervasive Computing, Phuket, Thailand, January 2006.

[16] V. Jacobson, "*pathchar - A Tool to Infer Characteristics of Internet Paths*", Presented at the Mathmatical Sciences Research Institute, December, 1997.

[17] J.C. Bolot, "End-to-End Packet Delay and Loss Behaviour in the Internet", in Proceedings of ACM SIGCOMM, SanFrancisco, USA, September, 1993.

[18] J. Strauss, D. Katabi and F. Kaashoek, "A Measurement Study of Available Bandwidth Estimation Tools", Internet Measurement Conference, Proceedings of the 3rd ACM SIGCOMM conference on Internet measurement, Miami Beach, FL, USA, pp. 39-44, 2003.